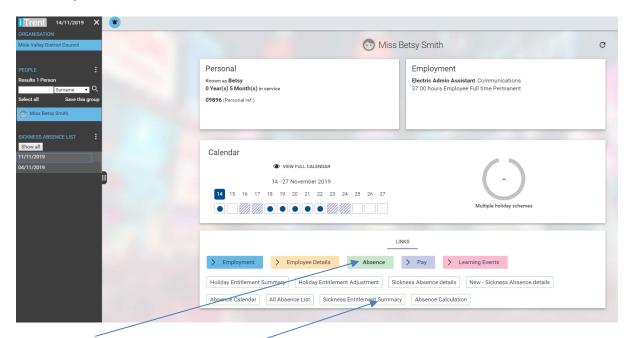
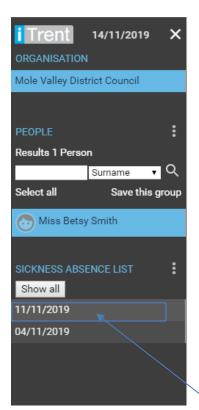
## **How to view Sickness Entitlement - Electric**

Find the person:



Click on Absence

Then select Sickness Entitlement Summary

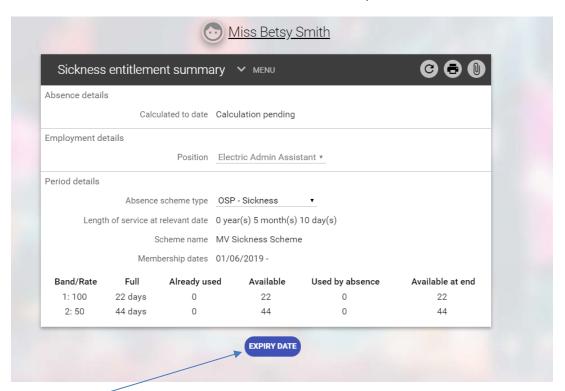


Click into most recent absence here

If the sickness has been calculated up to date the screen will show as below (there won't be an expiry button as below)

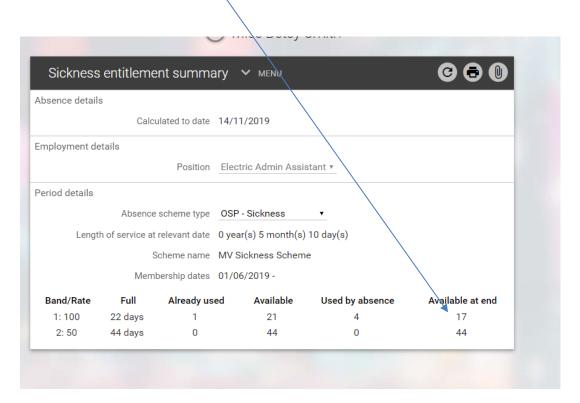


If the sickness has not been calculated (see screen below), you'll need to calculate it to show the entitlement that is left at the end of the latest period of sickness:



Click on expiry and this will calculate the sickness entitlement left after that period of sickness.

## The entitlement will show here



1:100 means full pay

2:50 means half pay

The scheme operates on a rolling 12 month basis so any sickness 12 months prior to the first day of a sick period will have been deducted from the entitlement.

The entitlement is calculated on the first day of sickness and will remain the same through that period of sickness.

Further for advice/information, please speak to HR about sickness entitlement and expiry dates.